

# KNOTWOOD, A DIVISION OF OMNIMAX INTERNATIONAL, INC. MIAMI-DADE TEST REPORT

# SCOPE OF WORK

TAS 202 AND TAS 203 TESTING ON KEC150, ALUMINUM POWDER-COATED CLADDING

**REPORT NUMBER** J6557.01-109-18 R1

**TEST DATES** 06/27/19 - 06/28/19

 ISSUE DATE
 REVISED DATE

 10/16/19
 04/26/22

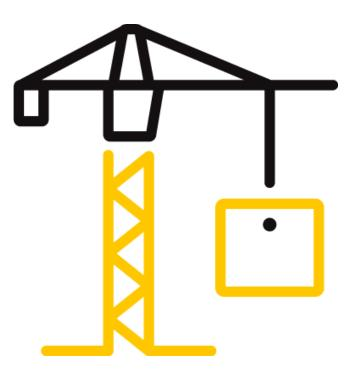
**RECORD RETENTION END DATE** 06/28/29

MIAMI-DADE COUNTY NOTIFICATION NO. ATI 19036

LABORATORY CERTIFICATION NO. 18-0524.13

**PAGES** 16

DOCUMENT CONTROL NUMBER RT-R-AMER-Test-2816 (02/22/19) © 2017 INTERTEK





## TEST REPORT FOR KNOTWOOD, A DIVISION OF OMNIMAX INTERNATIONAL, INC.

Report No.: J6557.01-109-18 R1 Revision 1: 04/26/22 Date: 10/16/19

#### **REPORT ISSUED TO**

**KNOTWOOD, A DIVISION OF OMNIMAX INTERNATIONAL, INC.** 4455 Rivergreen Parkway Duluth, Georgia 30096

#### **SECTION 1**

SCOPE

Architectural Testing, Inc. (an Intertek company) dba Intertek Building & Construction (B&C) was contracted by Knotwood, a division of OmniMax International, Inc. to perform TAS 202 and TAS 203 testing in accordance with Miami-Dade County requirements on their KEC150, aluminum powder-coated cladding. Results obtained are tested values and were secured by using the designated test methods. Testing was conducted at the Intertek B&C test facility in York, Pennsylvania.

#### SECTION 2

#### SUMMARY OF TEST RESULTS

The specimens tested met the performance requirements set forth in the protocols.

SPEC.	TEST PROTOCOL	DESIGN PRESSURE
1, 2, 3	TAS 202	+120.30 / -120.30 psf
4, 5, 6	TAS 203	+120.30 / -120.30 psf

#### For INTERTEK B&C:

COMPLETED BY:	Ken R. Stough	<b>REVIEWED BY:</b>	Vinu J. Abraham, P.E.
	Project Engineer –		Vice President – Products
TITLE:	Product Testing	TITLE:	Building & Construction
SIGNATURE:		SIGNATURE:	
DATE:	04/26/22	DATE:	04/26/22
RJB:wnl/nls			

This report is for the exclusive use of Intertek's Client and is provided pursuant to the agreement between Intertek and its Client. Intertek's responsibility and liability are limited to the terms and conditions of the agreement. Intertek assumes no liability to any party, other than to the Client in accordance with the agreement, for any loss, expense or damage occasioned by the use of this report. Only the Client is authorized to permit copying or distribution of this report and then only in its entirety. Any use of the Intertek name or one of its marks for the sale or advertisement of the tested material, product or service must first be approved in writing by Intertek. The observations and test results in this report are relevant only to the sample(s) tested. This report by itself does not imply that the material, product, or service is or has ever been under an Intertek certification program.



## TEST REPORT FOR KNOTWOOD, A DIVISION OF OMNIMAX INTERNATIONAL, INC.

Report No.: J6557.01-109-18 R1 Revision 1: 04/26/22 Date: 10/16/19

#### **SECTION 3**

#### **TEST METHODS**

The specimens were evaluated in accordance with the following:

**TAS 202-94**, Criteria for Testing Impact and Non Impact Resistant Building Envelope Components Using Uniform Static Air Pressure

TAS 203-94, Criteria for Testing Products Subject to Cyclic Wind Pressure Loading

#### **SECTION 4**

## MATERIAL SOURCE/INSTALLATION

Test specimens were provided by the client. Representative samples of the test specimens will be retained by Intertek B&C for a minimum of ten years from the test completion date.

The specimens were installed onto a Spruce-Pine-Fir 2x6 stud test wall with studs spaced 16" on center and sheathed with 5/8" 5-ply plywood. Installation of the tested product was performed by Intertek B&C.

A 1-3/8" tall starter strip was utilized at the top of the cladding system. Each consecutive panel was interlocked and secured with the installation clips spaced at 32" on center. Each specimen utilized four courses. The top of the system utilized a 2-9/16" tall snap-in cover plate to conceal the installation clips.

LOCATION	ANCHOR DESCRIPTION	ANCHOR LOCATION
Studs	#10 x 2-1/2" hex head screw with an insulated washer	Through the installation clip and into the studs, spaced at 32" on center. One screw per clip.
Bottom and sides	#10 x 2-1/2" hex head screw with an insulated washer	The fasteners were located 1-1/2" from ends and 16" on center, through the flashing base into the test wall.

#### SECTION 5

#### EQUIPMENT

**Cycling Mechanism**: Computer controlled centrifugal blower with electronic pressure measuring device

Deflection Measuring Device: Linear transducers



# TEST REPORT FOR KNOTWOOD, A DIVISION OF OMNIMAX INTERNATIONAL, INC.

Report No.: J6557.01-109-18 R1 Revision 1: 04/26/22 Date: 10/16/19

## **SECTION 6**

#### LIST OF OFFICIAL OBSERVERS

NAME	COMPANY
Timothy J. McGill	Intertek B&C
Daniel C. Culbert, P.E.	Intertek B&C
Robert J. Beatty	Intertek B&C

#### **SECTION 7**

**TEST SPECIMEN DESCRIPTION** 

**Product Type**: Aluminum Powder-Coated Cladding **Series/Model**: KEC150

#### Product Sizes:

OVERALL AREA:	WIDTH		HEIGHT	
1.7 m² (18.8 ft²)	millimeters	inches	millimeters	inches
Overall size	2438	96	718	28-1/4
Panel size	2438	96	149	5-7/8



# TEST REPORT FOR KNOTWOOD, A DIVISION OF OMNIMAX INTERNATIONAL, INC.

Report No.: J6557.01-109-18 R1 Revision 1: 04/26/22 Date: 10/16/19

#### **SECTION 8**

**TEST RESULTS** 

#### Protocol TAS 202-94, Static Air Pressure

## Test Date: 06/27/19

The temperature during testing was 29°C (84°F). The results are tabulated as follows:

LOAD	INDICATOR DEFLECTION (in.) PERMANE		DEFLECTION (in.)		SET (in.)
(psf)	LOCATION	MEASURED	ALLOWED	MEASURED	ALLOWED
160.15	1	0.15	N/A	0.07	N/A
+60.15 50% of Test Pressure	2	0.19	N/A	0.08	N/A
50% of rest Pressure	3	0.15	N/A	0.05	N/A
120.20	1	0.20	N/A	0.06	N/A
+120.30	2	0.25	N/A	0.08	N/A
Design Pressure	3	0.22	N/A	0.06	N/A
CO 15	1	0.20	N/A	0.08	N/A
-60.15 50% of Test Pressure	2	0.24	N/A	0.09	N/A
50% OF Test Pressure	3	0.20	N/A	0.08	N/A
-120.30	1	0.52	N/A	0.10	N/A
	2	0.59	N/A	0.11	N/A
Design Pressure	3	0.54	N/A	0.10	N/A

# Test Specimen #1: Preload and Design Load per TAS 202

#### Test Specimen #1: Structural Overload Load per TAS 202

LOAD	INDICATOR	DEFLECTION (in.)		PERMANENT SET (in.)	
(psf)	LOCATION	MEASURED	ALLOWED	MEASURED	ALLOWED
190 45	1	0.32	N/A	0.08	N/A
+180.45 Test Pressure	2	0.40	N/A	0.11	N/A
	3	0.33	N/A	0.08	N/A
100 45	1	1.36	N/A	0.36	N/A
-180.45 Test Pressure	2	1.52	N/A	0.38	N/A
rest Pressure	3	1.38	N/A	0.36	N/A



# TEST REPORT FOR KNOTWOOD, A DIVISION OF OMNIMAX INTERNATIONAL, INC.

Report No.: J6557.01-109-18 R1 Revision 1: 04/26/22 Date: 10/16/19

## Test Specimen #2: Preload and Design Load per TAS 202

LOAD	INDICATOR	DEFLECTION (in.)		PERMANENT	SET (in.)
(psf)	LOCATION	MEASURED	ALLOWED	MEASURED	ALLOWED
	1	0.23	N/A	0.05	N/A
+60.15 50% of Test Pressure	2	0.31	N/A	0.07	N/A
50% OF Test Pressure	3	0.26	N/A	0.05	N/A
120.20	1	0.40	N/A	0.05	N/A
+120.30	2	0.47	N/A	0.07	N/A
Design Pressure	3	0.42	N/A	0.05	N/A
60.15	1	0.35	N/A	0.07	N/A
-60.15 50% of Test Pressure	2	0.46	N/A	0.09	N/A
50% OF Test Pressure	3	0.41	N/A	0.09	N/A
-120.30	1	0.89	N/A	0.11	N/A
	2	1.08	N/A	0.14	N/A
Design Pressure	3	0.96	N/A	0.13	N/A

## Test Specimen #2: Structural Overload Load per TAS 202

LOAD	INDICATOR	DEFLECTION (in.)		R DEFLECTION (in.)		PERMANENT	SET (in.)
(psf)	LOCATION	MEASURED	ALLOWED	MEASURED	ALLOWED		
100 45	1	0.60	N/A	0.08	N/A		
+180.45	2	0.68	N/A	0.11	N/A		
Test Pressure	3	0.63	N/A	0.08	N/A		
100 45	1	1.62	N/A	0.29	N/A		
-180.45	2	1.92	N/A	0.32	N/A		
Test Pressure	3	1.69	N/A	0.29	N/A		

#### **Test Specimen #3**: Preload and Design Load per TAS 202

LOAD	INDICATOR	DEFLECTION (in.)		CATOR DEFLECTION (in.) PERMAN		PERMANENT	SET (in.)
(psf)	LOCATION	MEASURED	ALLOWED	MEASURED	ALLOWED		
	1	0.22	N/A	0.03	N/A		
+60.15 50% of Test Pressure	2	0.29	N/A	0.04	N/A		
50% of rest Pressure	3	0.22	N/A	0.03	N/A		
120.20	1	0.35	N/A	0.03	N/A		
+120.30 Design Pressure	2	0.38	N/A	0.05	N/A		
Design Pressure	3	0.35	N/A	0.03	N/A		
60.15	1	0.33	N/A	0.06	N/A		
-60.15 50% of Test Pressure	2	0.44	N/A	0.07	N/A		
50% OF Test Pressure	3	0.39	N/A	0.06	N/A		
-120.30	1	0.94	N/A	0.10	N/A		
	2	1.11	N/A	0.11	N/A		
Design Pressure	3	1.00	N/A	0.10	N/A		



# TEST REPORT FOR KNOTWOOD, A DIVISION OF OMNIMAX INTERNATIONAL, INC.

Report No.: J6557.01-109-18 R1 Revision 1: 04/26/22 Date: 10/16/19

## Test Specimen #3: Structural Overload Load per TAS 202

LOAD	INDICATOR	DEFLECTION (in.)		PERMANENT SET (in.)	
(psf)	LOCATION	MEASURED	ALLOWED	MEASURED	ALLOWED
190 45	1	0.53	N/A	0.05	N/A
+180.45	2	0.57	N/A	0.07	N/A
Test Pressure	3	0.54	N/A	0.05	N/A
190 45	1	1.43	N/A	0.19	N/A
-180.45	2	1.72	N/A	0.21	N/A
Test Pressure	3	1.52	N/A	0.19	N/A

*Note 1*: Positive and negative uniform static load test loads were held for 30 seconds.

**Note 2**: Tape and film were used to seal against air leakage during structural testing. In our opinion, the tape and film did not influence the results of the test.

*Note 3*: See Sketch #1 for indicator locations.



## TEST REPORT FOR KNOTWOOD, A DIVISION OF OMNIMAX INTERNATIONAL, INC.

Report No.: J6557.01-109-18 R1 Revision 1: 04/26/22 Date: 10/16/19

## Protocol TAS 203-94, Cyclic Wind Pressure Loading

#### Test Dates: 06/27/19 through 06/28/19

The temperature during testing was 29°C (84°F). The results are tabulated as follows:

Test Specimen #4: Cyclic Test Spectrum and Average Cycle Time per TAS 203					
DESIGN PRESSURE	STAGE				
+120.30 psf	1	2	3		
POSITIVE PRESSURE RANGE (psf)	0 - 60.15	0 - 72.18	0 – 156.39		
AVERAGE CYCLE TIME (sec.)	2.78	2.85	N/A		
NUMBER OF CYCLES	600	70	1		
-120.30 psf	4	5	6		
NEGATIVE PRESSURE RANGE (psf)	0 - 60.15	0-72.18	0 – 156.39		
AVERAGE CYCLE TIME (sec.)	2.86	3.00	N/A		
NUMBER OF CYCLES	600	70	1		

# **Test Specimen #4**: Cyclic Test Spectrum and Average Cycle Time per TAS 203

## Test Specimen #4: Positive Cyclic Load per TAS 203

INDICATOR	MAXIMUM	PERMANENT	MANENT PERCENT RECOVERY	
LOCATION	<b>DEFLECTION (in.)</b>	SET (in.)	<b>MEASURED %</b>	ALLOWED %
1	0.39	0.03	92	> 90
2	0.51	0.05	90	> 90
3	0.38	0.04	89⁵	< 90

#### **Test Specimen #4**: Negative Cyclic Load per TAS 203

INDICATOR	MAXIMUM	PERMANENT	PERCENT RECOV	/ERY
LOCATION	<b>DEFLECTION (in.)</b>	SET (in.)	<b>MEASURED %</b>	ALLOWED %
1	0.66	0.03	95	> 90
2	0.77	0.05	94	> 90
3	0.66	0.04	94	> 90

**Note 4**: See Sketch #1 for indicator locations. Test Specimens #4, #5, and #6 were cycled in a common chamber.

**Note 5**: Percent recovery of Test Specimen #4 was exceeded during positive loading. The percent recovery was within 0.5% which is within a margin of error in testing and is deemed acceptable.



# TEST REPORT FOR KNOTWOOD, A DIVISION OF OMNIMAX INTERNATIONAL, INC.

Report No.: J6557.01-109-18 R1 Revision 1: 04/26/22 Date: 10/16/19

# **Test Specimen #5**: Cyclic Test Spectrum and Average Cycle Time per TAS 203

DESIGN PRESSURE	STAGE			
+120.30 psf	1	2	3	
POSITIVE PRESSURE RANGE (psf)	0 - 60.15	0 - 72.18	0 – 156.39	
AVERAGE CYCLE TIME (sec.)	2.78	2.85	N/A	
NUMBER OF CYCLES	600	70	1	
-120.30 psf	4	5	6	
NEGATIVE PRESSURE RANGE (psf)	0 - 60.15	0-72.18	0 – 156.39	
AVERAGE CYCLE TIME (sec.)	2.86	3.00	N/A	
NUMBER OF CYCLES	600	70	1	

## Test Specimen #5: Positive Cyclic Load per TAS 203

INDICATOR	MAXIMUM	PERMANENT	PERCENT RECO	/ERY
LOCATION	<b>DEFLECTION (in.)</b>	SET (in.)	<b>MEASURED %</b>	ALLOWED %
1	0.73	0.06	92	> 90
2	0.73	0.07	90	> 90
3	0.68	0.04	94	> 90

## **Test Specimen #5**: Negative Cyclic Load per TAS 203

INDICATOR	MAXIMUM	PERMANENT	PERCENT RECOVERY	
LOCATION	<b>DEFLECTION (in.)</b>	SET (in.)	MEASURED %	ALLOWED %
1	0.93	0.01	99	> 90
2	1.05	0.04	96	> 90
3	0.89	0.02	98	> 90

**Note 6**: See Sketch #1 for indicator locations. Test Specimens #4, #5, and #6 were cycled in a common chamber.



# TEST REPORT FOR KNOTWOOD, A DIVISION OF OMNIMAX INTERNATIONAL, INC.

Report No.: J6557.01-109-18 R1 Revision 1: 04/26/22 Date: 10/16/19

# **Test Specimen #6**: Cyclic Test Spectrum and Average Cycle Time per TAS 203

DESIGN PRESSURE	STAGE			
+120.30 psf	1	2	3	
POSITIVE PRESSURE RANGE (psf)	0 - 60.15	0 - 72.18	0 – 156.39	
AVERAGE CYCLE TIME (sec.)	2.78	2.85	N/A	
NUMBER OF CYCLES	600	70	1	
-120.30 psf	4	5	6	
NEGATIVE PRESSURE RANGE (psf)	0 – 60.15	0-72.18	0 – 156.39	
AVERAGE CYCLE TIME (sec.)	2.86	3.00	N/A	
NUMBER OF CYCLES	600	70	1	

## Test Specimen #6: Positive Cyclic Load per TAS 203

INDICATOR	ΜΑΧΙΜUΜ	AXIMUM PERMANENT PI		/ERY
LOCATION	<b>DEFLECTION (in.)</b>	SET (in.)	MEASURED %	ALLOWED %
1	0.54	0.04	93	> 90
2	0.64	0.06	91	> 90
3	0.57	0.05	91	> 90

## **Test Specimen #6**: Negative Cyclic Load per TAS 203

INDICATOR	MAXIMUM	PERMANENT	PERCENT RECOVERY	
LOCATION	<b>DEFLECTION (in.)</b>	SET (in.)	MEASURED %	ALLOWED %
1	0.76	0.01	99	> 90
2	0.91	0.03	97	> 90
3	0.81	0.02	98	> 90

**Note 7**: See Sketch #1 for indicator locations. Test Specimens #4, #5, and #6 were cycled in a common chamber.



## TEST REPORT FOR KNOTWOOD, A DIVISION OF OMNIMAX INTERNATIONAL, INC.

Report No.: J6557.01-109-18 R1 Revision 1: 04/26/22 Date: 10/16/19

## ASTM E8/E8M-16a

**Test Method**: The test specimens were evaluated in accordance with ASTM E8/E8M-16a, *Standard Test Methods for Tension Testing of Metallic Materials*. The test specimens were machined and sized in compliance with section 6.0 of the standard. The specimens were tested using an Instron Model 3369 Universal Test Machine (ICN:005740) with a cross head speed of 0.2 in/min.

**Test Results**: The test procedure and test results are documented in Intertek B&C job number J6557.02-106-18 and summarized in the following table.

Specimen	Yield Strength (ksi)	Peak Load (lb)	Tensile Strength (ksi)	Elongation (%)
1	31.1	990	34.1	8.1
2	31.7	991	34.4	8.6
3	31.5	1,008	34.7	10.1
4	31.8	1,001	34.7	9.7
5	30.8	975	33.7	6.8
6	29.6	939	32.4	8.5
Average	31.1	984	34.0	8.6

The average calculated modulus of elasticity is  $10.1 \times 10^6$  psi for the six samples tested.

## SECTION 9

#### CONCLUSIONS

No signs of failure were observed in any area of the test specimen during the TAS 202 testing; as such, the test specimen satisfies the requirements of TAS 202. Upon completion of testing, specimens tested for TAS 202-94 met the requirements of Section 1620 of the Florida Building Code, Building.

#### AND

No signs of failure were observed in any area of the test specimens during the cyclic load test; as such, the test specimens satisfy the cyclic load requirements of TAS 203. Upon completion of testing, specimens tested for TAS 203-94 met the requirements of Section 1625 of the Florida Building Code, Building.

This report does not constitute certification of this product nor an opinion or endorsement by this laboratory. Intertek B&C will service this report for the entire test record retention period. The test record retention period ends ten years after the test date. Test records, such as detailed drawings, datasheets, representative samples of test specimens, or other pertinent project documentation, will be retained for the entire test record retention period.

Unless differently required, Intertek reports apply the "Simple Acceptance" rule, also called "Shared Risk approach," of ILAC-G8:09/2019, Guidelines on Decision Rules and Statements of Conformity.

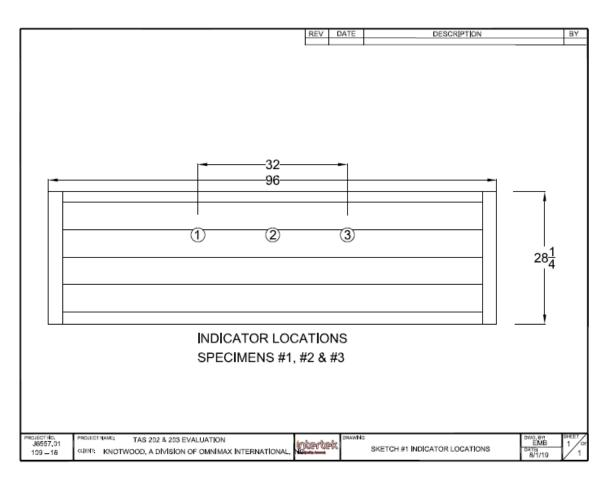


# TEST REPORT FOR KNOTWOOD, A DIVISION OF OMNIMAX INTERNATIONAL, INC.

Report No.: J6557.01-109-18 R1 Revision 1: 04/26/22 Date: 10/16/19

## **SECTION 10**

SKETCH(ES)



## Sketch No. 1 TAS 202 and TAS 203 Indicator Locations



130 Derry Court York, Pennsylvania 17406

Telephone: 717-764-7700 Facsimile: 717-764-4129 www.intertek.com/building

# TEST REPORT FOR KNOTWOOD, A DIVISION OF OMNIMAX INTERNATIONAL, INC.

Report No.: J6557.01-109-18 R1 Revision 1: 04/26/22 Date: 10/16/19

## **SECTION 11**

PHOTOGRAPH



Photo No. 1 KEC150, Aluminum Powder-Coated Cladding



## TEST REPORT FOR KNOTWOOD, A DIVISION OF OMNIMAX INTERNATIONAL, INC.

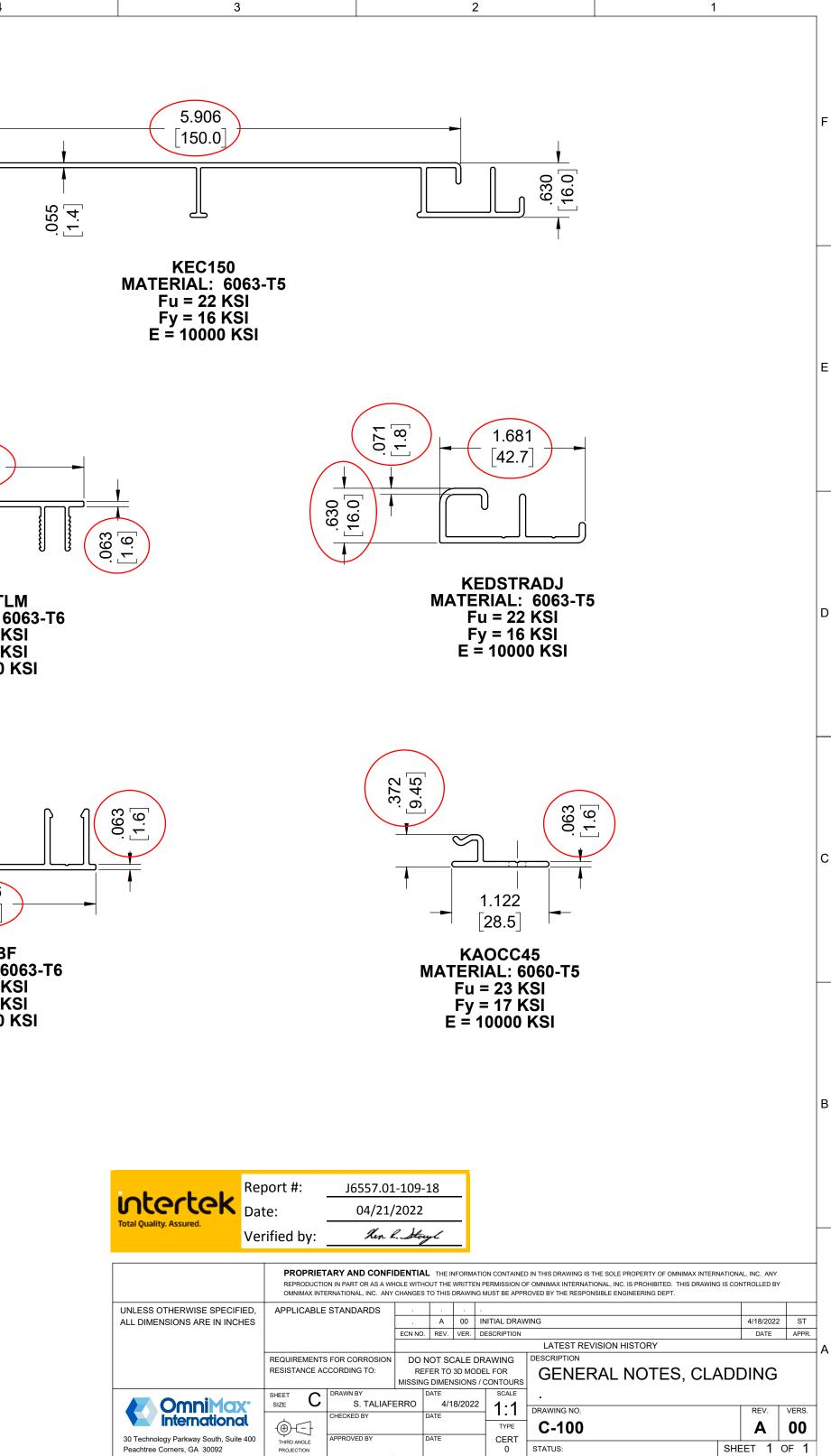
Report No.: J6557.01-109-18 R1 Revision 1: 04/26/22 Date: 10/16/19

#### **SECTION 12**

DRAWINGS

The test specimen drawings have been reviewed by Intertek B&C and are representative of the test specimens reported herein. Test specimen construction was verified by Intertek B&C per the drawings included in this report. Any deviations are documented herein or on the drawings.

_		8	7		6		5		4
	DIVISION:	KNOTWOOD							
F	NO	TES, UNLESS OTH	ERWISE SPECIFIED:					-	-
	1.	PROFILE SHAPE A	AND MATERIAL:					n	
		•	S LISTED ARE MINIMUM )-T5 VALUES LISTED AF						
_		DIMENSIONAL TO	LERANCES PER ANSI H	135.2					
		•	MAXIMUM LENGTH) OF OCC45 SUPPLIED AT CU						
E		GALVANIZED UNL	EWS: ETAL SCREWS, #10 MIN ESS NOTED OTHERWIS E NOTED AT HIGH/SAL	SE					
	2.	MEMBERS AVAILA WOODGRAIN FINI	ABLE IN WIDE ASSORTM SHES	MENT OF SOLID	COLORS AND				2.559 65.0
	3.	CONTRACTOR TO DO NOT SCALE O	VERIFY ALL DIMENSIC FF DRAWINGS.	ONS IN FIELD PF	RIOR TO INSTALLA	ATION.			
	4.	ALL MEMBERS SH	IALL BE SAW CUT IN FI	ELD AS REQUIR	ED.				
D	5.	NO SPLICES SHAI DRAWINGS.	L BE PERMITTED UNL	ESS OTHERWIS	SE INDICATED ON			MATEF Fu	ECFTTLN RIAL: 60 I = 30 KS I = 25 KS
	6.	TOUCH UP ALL SO	CRATCHES WITH DEAL	ER PROVIDED C	COLORS TO MATC	H.			10000 K
	7.	WELDING IS NOT	PERMITTED UNLESS O	THERWISE IND	ICATED ON DRAW	/INGS.			
	8.	COMPONENTS OF	HOW THE APPLICATIO NLY. THE INSTALLING C IENTS FOR ADDITIONA	CONTRACTOR IS	S TO REFER TO TH	-			
с	9.	REVIEWED FOR T	EIN ARE FOR ENGINEE HE PURPOSE OF APPF ID TO FIELD VERIFICAT	ROVAL. ALL CON	IDITIONS ARE SUI	BJECT			2.756 [70.0]
	10.	NECESSARY SUR HAS BEEN BUILT WITHIN ACCEPTA BUILDINGS AND A	NG, FABRICATING OR E VEYS AND MEASUREM ACCORDING TO THE C BLE TOLERANCES. THI ALL ADDITIONS THERET ES OF ANY DISCREPAN	ENTS TO VERIF ONTRACT DOCU S INCLUDES TH O. NOTIFY THE	Y THAT IN PLACE JMENTS AND ARE IE ORIGIGNAL A/E AND OWNER	WORK E 'S		MATEI Fu Fy	(ECFBF RIAL: 60 = 30 KS = 25 KS 10000 K
в	11.	IS SOLELY THE R OF THE SYSTEM S PLACE. CONTRAC	CING OF THE SYSTEM ESPONSIBILITY OF THE SHALL REMAIN IN PLAC TOR SHALL COORDINA THER CONTRACTORS. ERIA.	E CONTRACTOR CE UNTIL THE S <sup>N</sup> ATE LOCATIONS	TEMPORARY BR YSTEM IS TOTALL S OF TEMPORARY	RACING Y IN			
	12.	-	IS SUBJECT TO THE RE ECT/ENGINEER OF RE						
A									



STATUS:

SHEET 1 OF 1



# TEST REPORT FOR KNOTWOOD, A DIVISION OF OMNIMAX INTERNATIONAL, INC.

Report No.: J6557.01-109-18 R1 Revision 1: 04/26/22 Date: 10/16/19

## **SECTION 13**

**REVISION LOG** 

REVISION #	DATE	PAGES	REVISION
0	10/16/19	N/A	Original Report Issue
1	04/26/22	15	Revised Drawing